


Simple, yet Elegant



INDEX

KeyFeatures	3
Extrusion Types	4
Scenarios	5-6
Door Assemblies	7-8
Technical Information	9



AC 11 2

Key Features

AC11 is an innovative partition system which provides the user with comfort, flexibility and finesse. AC11 holds many features within it's simplified extrusion range.

Glass

6mm/10mm/15mm Low Iron Laminated. Acheive Exceptional Clarity and Top Acoustic Performance

Forgiveness

20mm '+' '-' in Travel via Top Slip Track for Installation Efficiency

Structure

Side by Side Anchoring Points on Top/Bottom for Maximum Rigidity

Sound

Adaptable, flexible foam tape application on Top/Bottom Track for Minimal Air Gaps, Reduction in Sound

Doors

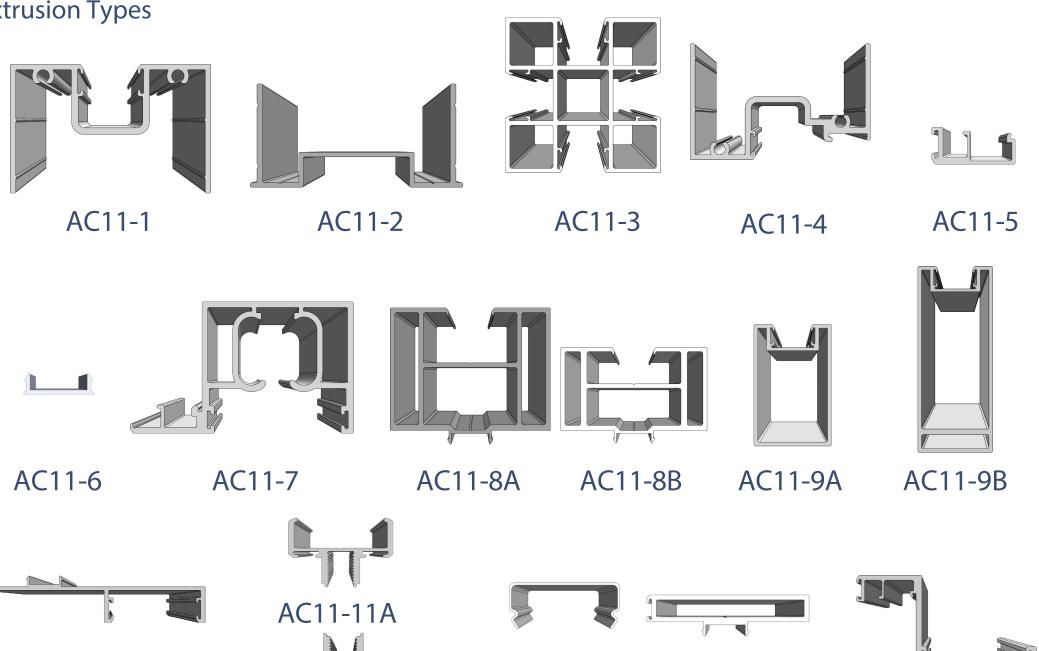
Top Hung as Standard, Double Soft Close Action

Unification

Worldwide Distribution/Installation, Certified Warranty



Extrusion Types



AC11-11C

AC11-11B

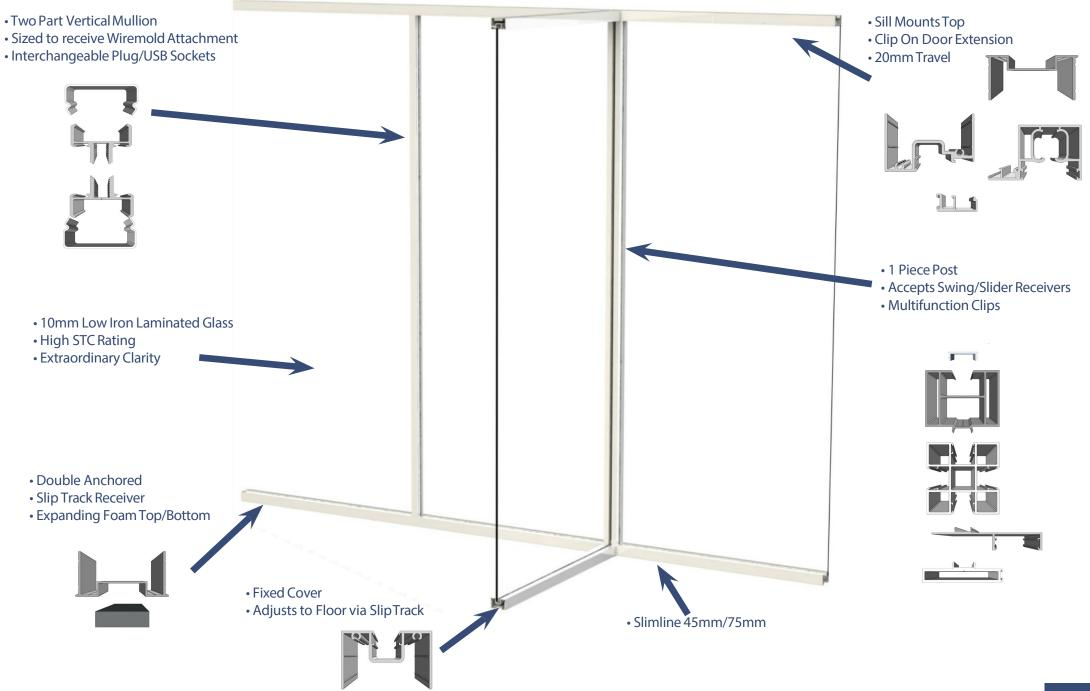
AC11-12

AC11-13

AC11-10

AC11 4

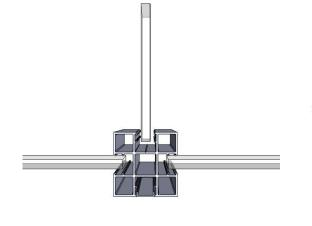
Scenarios



AC

Scenarios





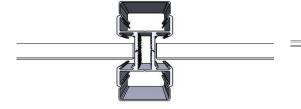
Plan - Single Glazed 2 Way Junction



Plan - Single Glazed 4 Way Junction

HAR

Plan - Single Glazed Butt Joint







Plan - Single Glazed With Joiner



Plan - Swing Door at Wall Start

AC11 6

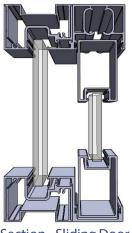




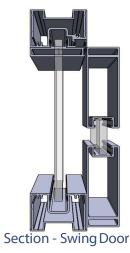
Section - Single Centre Glazing







Section - Sliding Door



Clip on Wheel to Top Door Track

Top Hung Door







Sliding Door Reciever Track

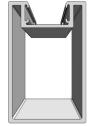






Low Profile (60mm)

Double Soft Closer Mechanism



Door Assemblies (Swing)





Technical Information

Framework: 45mm/70mm (Height/Width)

Glass Joint Options: 'H' Metal Channel, Taped Seam, Wet Glazed Silicone

Slip Track Deflection Head: 20mm Tolerance

Standard Height: 2438mm - Available Bespoke

Glass Standard Width: 1000mm - Available Custom/Bespoke

Glass Standard Specification: 10mm Low Iron Laminate (4+6) PVB-DBL Tempered

Glass Available Specification: 6mm-15mm, STD of Low Iron, Laminate and/or Tempered

Colors: Black, Light/Dark Grey & White (Bespoke Available)

Finish: Anodized or Powder Coated

Acoustic Rating: Pending Testing Lab (Target 38)

Doors

Sliders: Top Hung Glass: 10mm Laminate Low Iron

Feature: Gasketed/Self Supported

Hinges: SOSS (Heavy Duty)

